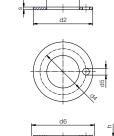
Thrust washer (form T)





Dimensions according to ISO 3547-1 and special dimensions

Order example: QTM-2842-015 - no minimum order quantity.

Q iglidur® material T Thrust washer M Metric 28 Inner Ø d1 42 Outer Ø d2 015 Thickness s

d1 +0.25	d2 -0.25	d4 -0.12 +0.12	d5 +0.375 +0.125	h +0.2/-0.2	d6 +0.12	s -0.05	Part No.
[mm]	[mm]	[mm]	[mm]	[mm]	[mm]	[mm]	
28	42	35	4	1	42	1.5	QTM-2842-015
32	54	4)	4	1	54	1.5	QTM-3254-015

⁴⁾ Design without fixing hole

Available from stock

Detailed information about delivery time online. www.igus.eu/24

Online ordering Including delivery times, prices, online tools

www.igus.eu/Q

Ordering note

Our prices are scaled according to order quantities, current prices can be found online.


1 - 950 - 99

	00 00	000 000
10 – 24	100 – 199	1,000 - 2,499
25 – 49	200 - 499	2,500 - 4,999

500 - 999

IQUS

No minimum order value. No low-quantity surcharges. Free shipping within Germany for orders above €150.



Heavy-duty on soft shafts

For medium to high loads, especially on soft shafts iglidur[®] Q290

When to use it?

• When a long-lasting plain bearing is required for tough operating conditions (agricultural equipment, construction machinery, etc.) with medium to high dynamic loads on "soft" shafts

When not to use?

- When permanent static loads higher than 55MPa occur iglidur® G, iglidur® Q, iglidur® Q2
- When an very wear-resistant plain bearing is required on "soft" shafts for minor loads ialidur[®] J. ialidur[®] J3
- When continuous operating temperatures are higher than +140°C iglidur[®] J350, iglidur[®] Z





ø 20.0 -80.0mm

Also available as:



round bar Page 657

Bar stock.

plate Page 683

Heavy-duty on soft shafts For medium to high loads, especially on soft shafts

iglidur® Q290 shows outstanding service life in tough pivoting applications, as they are frequently found in agricultural machinery, especially on "soft" coated shafts (e.g. galvanised). The wear on the shafts is minimal.

- Recommended for soft shafts
 - Suitable for high edge pressures
- Temperature-resistant up to +140°C
- Good price-performance ratio
- Lubrication-free
- Maintenance-free

Typical application areas

tribo-tape liner Page 691

 Agricultural engineering • Utility and construction vehicles



Descriptive technical specifications Wear resistance at +23°C + Wear resistance at +90°C + Two hole Wear resistance at +150°C + flange bearings Low coefficient of friction Page 603 + Low moisture absorption + 16 Wear resistance under water + High media resistance Moulded + special parts Page 624 Resistant to edge pressures Suitable for shock and impact loads Resistant to dirt _ igubal® Online product finder Online service life calculation spherical balls \sim www.igus.eu/iglidur-finder www.igus.eu/iglidur-expert Page 841

Technical data

General properties			Testing method
Density	g/cm ³	1.27	
Colour		black	
Max. moisture absorption at +23°C and 50% r.h.	% weight	3	DIN 53495
Max. moisture absorption	% weight	9.3	
Coefficient of friction, dynamic, against steel	μ	0.14 – 0.26	
ov value, max. (dry)	MPa · m/s	0.70	
Mechanical properties			
Texural modulus	MPa	3,074	DIN 53457
lexural strength at +20°C	MPa	97	DIN 53452
Compressive strength	MPa	68	
Nax. recommended surface pressure (+20°C)	MPa	55	
hore D hardness		80	DIN 53505
Physical and thermal properties			
Nax. application temperature long-term	°C	+140	
Max. application temperature short-term	°C	+180	
Vin. application temperature	°C	-40	
Thermal conductivity	W/m ⋅ K	0.24	ASTM C 177
Coefficient of thermal expansion (at +23°C)	K⁻¹ · 10⁻⁵	7	DIN 53752
Electrical properties			
Specific contact resistance	Ωcm	> 1012	DIN IEC 93
Surface resistance	Ω	> 1012	DIN 53482

Table 01: Material properties

iglidur® Q290 plain bearings do not have the highest static load capacity within the iglidur® product range, instead the material shows its strengths at medium to high dynamic loads: outstanding service life is achieved for tough pivoting applications, e.g. in agricultural or construction machinery, and especially on "soft" shafts, for both the shafts and bearings!

Moisture absorption

Under standard climatic conditions, the moisture absorption of iglidur® Q290 plain bearings is 3% weight. The saturation limit in water is 9.3% weight.

Vacuum

In vacuum, any present moisture is released as vapour. The use in vacuum is only possible to a limited extent.

Radiation resistance

Plain bearings made from iglidur® Q290 are resistant up to a radiation intensity of 3 · 10²Gy.

Resistance to weathering

iglidur® Q290 plain bearings are not resistant to weathering. The material properties are significantly affected Severe discoloration occurs. Applications with this material under weathering conditions are not recommended.

Mechanical properties

With increasing temperatures, the compressive strength of iglidur® Q290 plain bearings decreases. Diagram 02 shows this inverse relationship. At the short-term permitted application temperature of +180°C, the permitted surface pressure is still 10MPa. The maximum recommended surface pressure is a mechanical material parameter. No conclusions regarding the tribological properties can be drawn from this.

Diagram 03 shows the elastic deformation of iglidur® Q290 at radial loads. These high elastic deformation values, even for loads of more than 50MPa, contribute significantly to the long service life under tough environmental conditions such as edge loads, collisions and impacts. Surface pressure, page 41



iqus



Permissible surface speeds

Typical applications for iglidur[®] Q290 plain bearings include medium to high-load pivoting movements at comparatively slow speeds. However, relatively high speeds are still attainable. The speeds shown in table 03 are threshold values for low bearing loads. They do not provide any indication of the wear resistance under these parameters. Surface speed, page 44

Temperature

The long-term upper temperature limit of +140°C permits the broad use in applications typical for the agricultural, utility vehicle or construction equipment sectors. For temperatures over +80°C an additional securing is required. Application temperatures, page 49 Additional securing, page 49

Friction and wear

Please note that a sliding surface with a rough surface finish will increase the friction. The coefficient of friction of iglidur® Q290 increases as the speed increases (diagram 04). In contrast, the coefficient of friction drops continually with the radial load, as illustrated by diagram 05. Coefficient of friction and surfaces, page 47 Wear resistance, page 50

Shaft materials

Generally, the use of hardened shafts is recommended for higher loads starting at approximately 10MPa. This is, however, often not the case in practice, especially in connection with corrosion-resistant coating methods. Thus, the iglidur® Q290 material has a lot of importance in such applications. Diagram 08 shows this very clearly in connection with galvanised shafts. The special suitability for pivoting applications is shown in diagram 07. Shaft materials, page 52

Installation tolerances

iglidur® Q290 plain bearings are standard bearings for shafts with h tolerance (recommended minimum h9). The bearings are designed for press-fit into a housing machined to a H7 tolerance. After being assembled into a nominal size housing, in standard cases the inner diameter automatically adjusts to the E10 tolerances. For particular dimensions the tolerance differs depending on the wall thickness (please see product range table). Testing methods, page 57

Chemicals	Resistance
Alcohols	+ up to 0
Diluted acids	0 up to –
Diluted alkalines	+
Fuels	+
Greases, oils without additives	+
Hydrocarbons	+
Strong acids	-
Strong alkalines	+ up to 0

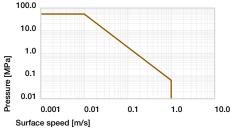
All information given at room temperature [+20°C] Table 02: Chemical resistance Chemical table, page 1636

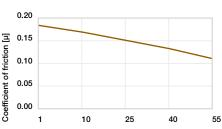
		Rotating	Oscillating	linear	
long-term	m/s	0.8	0.6	1.0	
short-term	m/s	2.0	1.4	2.0	
Table 03: Maximum surface speeds					

Greases Oil Water Dry Coefficient of friction µ 0.14 – 0.26 0.09 0.04 0.04 Table 04: Coefficient of friction against steel (Ra = 1µm, 50HRC)

	Housing	Plain bearing	Shaft		
Ø d1 [mm]	H7 [mm]	E10 [mm]	h9 [mm]		
0-3	+0.000 +0.010	+0.014 +0.054 -	-0.025 +0.000		
> 3 - 6	+0.000 +0.012	+0.020 +0.068 -	-0.030 +0.000		
> 6 - 10	+0.000 +0.015	+0.025 +0.083 -	-0.036 +0.000		
> 10 - 18	+0.000 +0.018	+0.032 +0.102 -	-0.043 +0.000		
> 18 - 30	+0.000 +0.021	+0.040 +0.124 -	-0.052 +0.000		
> 30 - 50	+0.000 +0.025	+0.050 +0.150 -	-0.062 +0.000		
> 50 - 80	+0.000 +0.030	+0.060 +0.180 -	-0.074 +0.000		
> 80 - 120	+0.000 +0.035	+0.072 +0.212 -	-0.087 +0.000		
> 120 - 180	+0.000 +0.040	+0.085 +0.245 -	-0.100 +0.000		
Table 05: Important tolerances for plain bearings according					
to ISO 3547-1 after press-fit					

Technical data

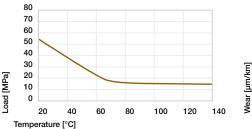




Load [MPa]

Diagram 01: Permissible pv values for iglidur® Q290 plain bearings with a wall thickness of 1mm, dry operation against a steel shaft, at +20°C, mounted in a steel housing

Diagram 05: Coefficient of friction as a function of the load, v = 0.01m/s against Cf53



16.0 14.0 12.0 10.0 aluminium Free cutting ste Cf53, hard-chr HR carbon ste 304 stainless 8.0 gh grade 6.0 4.0 H.a. 2.0 0.0

Diagram 02: Maximum recommended surface pressure of as a function of temperature (55MPa at +20°C)

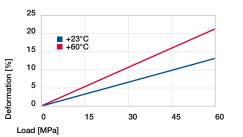


Diagram 03: Deformation under pressure and temperature

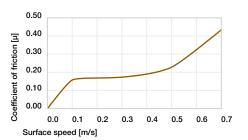
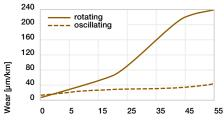


Diagram 04: Coefficient of friction as a function of the surface speed, p = 1MPa

Diagram 06: Wear, rotating with different shaft materials, pressure, p = 1MPa, v = 0.3m/s



Load [MPa]

Diagram 07: Wear for oscillating and rotating applications with shaft material Cf53 hardened and ground steel, as a function of the load

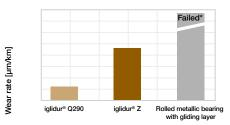
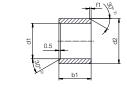


Diagram 08: Wear, pivoting applications on galvanised shafts, p >50MPa. v = 0.01m/s

* Shaft St52 galvanised, Cycle frequency 60,000, Tested with bearing diameter 20mm and 20mm length. The force in the test was 30,400N

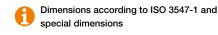
Sleeve bearing (form S)





²⁾ Thickness < 0.6mm: Chamfer = 20°

Chamfer in relation to d1 d1 [mm] Ø 12-30 Ø > 30 f1 [mm] 0.8 1.2



Order example: Q290SM-2023-20 - no minimum order quantity.

Q290 iglidur® material S Sleeve bearing M Metric 20 Inner Ø d1 23 Outer Ø d2 20 Total length b1

d1	d1 Tolerance ³⁾	d2	b1 h13	Part No.
[mm]		[mm]	[mm]	
20.0		23.0	20.0	Q290SM-2023-20
25.0	+0.040 +0.124	28.0	30.0	Q290SM-2528-30
30.0	+0.040 +0.124	34.0	30.0	Q290SM-3034-30
30.0		34.0	40.0	Q290SM-3034-40
35.0		39.0	30.0	Q290SM-3539-30
35.0		39.0	40.0	Q290SM-3539-40
35.0	+0.050 +0.150	39.0	50.0	Q290SM-3539-50
40.0		44.0	40.0	Q290SM-4044-40
50.0		55.0	50.0	Q290SM-5055-50
60.0	+0.060 +0.180	65.0	60.0	Q290SM-6065-60
65.0		70.0	60.0	Q290SM-6570-60
70.0		75.0	60.0	Q290SM-7075-60
80.0		85.0	100.0	Q290SM-8085-100

³⁾ After press-fit. Testing methods, page 57

Available from stock

Detailed information about delivery time online. www.igus.eu/24

Online ordering

Including delivery times, prices, online tools www.igus.eu/Q290




Our prices are scaled according to order quantities, current prices can be found online.

Discount scaling 50 - 99 500 - 999 1 – 9 10 - 24 100 - 199 1.000 - 2.499200 - 499 25 - 49 2,500 - 4,999

No minimum order value. No low-quantity surcharges. Free shipping within Germany for orders above €150.





The heavy-duty bearing for up to 200MPa static and 140MPa dynamic For pivoting applications under extreme loads iglidur[®] TX1

When to use it?

- When very high permanent static loads occur
- For highly loaded pivoting movements
- When not only high loads but also high temperatures and media resistance are required

When not to use?

- When loads of far less than 100MPa occur iglidur® G, iglidur® Q2, iglidur® Q
- For rotational movements during continuous operation iglidur[®] W300, iglidur[®] Z, iglidur[®] G
- For high-temperature applications with average load levels iglidur® X, iglidur® J350, iglidur® H

